PROGRESSIVE COLLAPSE STUDY ON REGULAR STEEL SPACE FRAMES SUBJECTED TO SEISMIC LOADING

V.Lakshmi Prasanna, PG student, ANAMACHARAYA INSTITUTE OF TEHNOLOGY AND SCIENCES, KADAPA.

G.BHAGYAMMA, ASSISTANT PROFESSOR, ANAMACHARYA INSTITUTE OF TECHNOLOGY AND SCIENCES.

Dr.P.SRI CHANDANA, PROFESSOR AND HOD DEPARTMENT OF CIVIL ENGINEERING. ANAMACHARYA INSTITUTE OF TECHNOLOGY AND SCIENCES.

Abstract: Progressive collapse refers to a phenomenon in which local damage in a primary structural element leads to total or partial structural system failure. When investigating the progressive collapse of structures, nonlinear dynamic procedures lead to more accurate results than static procedures. However, nonlinear dynamic procedures are very complicated and the evaluation or validation of the results can become very time consuming. Therefore, it is better to use simpler methods. In this study, a simplified analysis procedure for the progressive collapse analysis of steel structures is presented using the load displacement and capacity curve for steel space framed structure using STAAD Pro.

KEYWORDS: PUSHOVER, PROGRESSIVE COLLAPSE, BASESHEAR, CAPACITY CURVE, ZONES,

DISPLACEMNT

Introduction:

A simple computer-based push-over analysis is a technique for performance-based design of building frameworks is Pushover analysis attains much importance in the past decades due to its simplicity and the effectiveness of the results. The present study develops a push-over analysis for steel frame designed according to IS-800 (2007) and ductility behaviour of each frame.

Suitable capacity parameters and their acceptable values, as well as suitable methods for demands prediction will depend on the performance level to be evaluated. In light of these facts, it is imperative to seismically evaluate the existing building with the Present day knowledge to avoid the major destruction in the future earthquakes. The Buildings found to be seismically deficient should be retrofitted or strengthened.

Pushover Methodology:

A pushover analysis is performed by subjecting a structure to a monotonically increasing pattern of lateral loads, representing the inertial forces which would be experienced by the structure when subjected to ground shaking. Under incrementally increasing loads various structural elements may yield sequentially. Consequently, at each event, the structure experiences a loss in stiffness. Using a pushover analysis, a characteristic non-linear force displacement relationship can be determined.

Structural modelling:

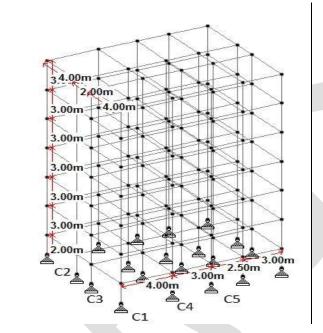
The study in this thesis is based on nonlinear analysis of steel frames on different configurations of frames are selected such

as

www.ijergs.org

REGULAR FRAMED STRUCTURE:

case-(1): Regular G+5 frame ,**case-(2)**: progressive collapse load case by removing a column (C1) at assumed corner joint, **case-(3)**: progressive collapse load case by removing a column (C2) at assumed exterior edge joint in Z direction, **case-(4)**: progressive collapse load case by removing a column (C3) at assumed exterior edge joint in Z direction, **case-(5)**:: progressive collapse load case by removing a column (C4) at assumed exterior edge joint in X direction, **case-(6)**: progressive collapse load case by removing a column (C5) at assumed exterior edge joint in X direction.



Isometric View of RF modelled in STAAD.Pro

Results and Discussions:

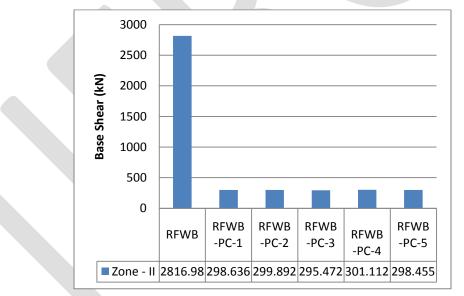
CEIC		BASE SHEAR (KN)									
SEISMIC ZONE		(RF)		(RFC- 1)	(RFC- 2)	(RFC- 3)	(RF) 4)	(RFC- 4)		(RFC- 5)	
Seismic zone		BASE SHEAR		BASE SHEAR	BASE SHEAR	BASE SHEAF	/-	BASE SHEAR		BASE SHEAR	
		(kN)		(kN)	(kN)	(kN)	(kN	(kN)		(kN)	
SEISMIC ZONE II		1434.1		110.94	107.855	114.018	8 111.6	111.699		113.45	
SEISMIC ZONEIII		1434		114.832	111.208	111.208	8 110.3	110.343		111.19	
SEISMIC ZONE IV		1436		111.54	113.076	113.070	5 119.9	119.992		113.43	
SEISMIC ZONE V		1436.8		121.337	116.705	116.70	5 117	117.13		117.65	
	SEISM C ZONE		MI REGULAR FRAMED structure DISPALCEMENT (mm) FOR								
			(RF)	(RFC	(RFC	(RFC-	(RFC	(R	FC		

		-1)	-2)	3)	-4)	-5)	
Seismic zone	DISP LAC EME NT	DISP LAC EME NT	DISP LAC EME NT	DISPL ACEM ENT	DISP LAC EME NT	DISP LAC EME NT	
	(mm)	(mm)	(mm)	(mm)	(mm)	(mm)	
SEISMI C ZONE II	50.02 6	5.07	5.009	5.429	5.099	5.176	
SEISMI C ZONEII I	50.02 4	5.249	5.165	5.12	5.037	5.073	
SEISMI C ZONE IV	50.05 7	5.099	5.525	5.206	5.478	5.175	
SEISMI C ZONEV	50.05	5.547	5.42	5.373	5.347	5.368	

REGULAR FRAMED STRUCTURE:

Comparison between base shears and displacements from the capacity curves obtained from the pushover analysis at Seismic zone II:

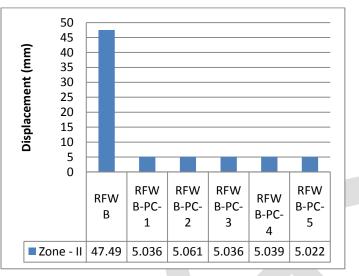
BASE SHEAR:



Comparison of Base shear at Seismic zone-II

It was observed that base shear capacity of RFWB-PC-1, RFWB-PC-2, RFWB-PC-3, RFWB-PC-4, and RFWB-PC-5 was decreased by 89%, 89.35%, 89.47%, 89.5% and 89.4 % when compared to RFWB.

DISPLACEMENT:

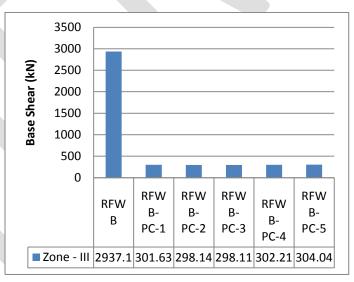


Comparison of displacements at Seismic zone-II

It was observed that displacement resistance of RFWB-PC-1, RFWB-PC-2, RFWB-PC-3, RFWB-PC-4, and RFWB-PC-5 was decreased by 89.3%, 89.3%, 89.39%, 89.38% and 89.38 % when compared to RFWB.

Comparison between base shears and displacements from the capacity curves obtained from the pushover analysis at Seismic zone III:

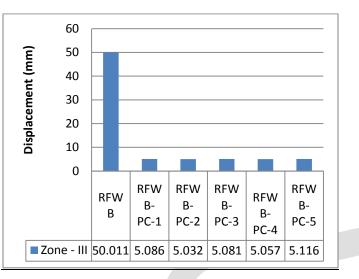
BASE SHEAR:



Comparison of Base shear at Seismic zone-III

It was observed that base shear capacity of RFWB-PC-1, RFWB-PC-2, RFWB-PC-3, RFWB-PC-4, and RFWB-PC-5 was decreased by 89.7%, 89.8%, 89.7% and 89.6% when compared to RFWB.

DISPLACEMENT:

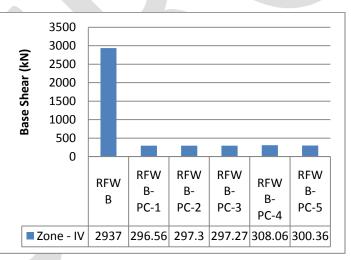


Comparison of displacements at Seismic zone-III

It was observed that displacement resistance of RFWB-PC-1, RFWB-PC-2, RFWB-PC-3, RFWB-PC-4, and RFWB-PC-5 was decreased by 89.8%, 89.9%, 89.8%, 89.88% and 89.7% when compared to RFWB.

Comparison between base shears and displacements from the capacity curves obtained from the pushover analysis at Seismic zone IV:

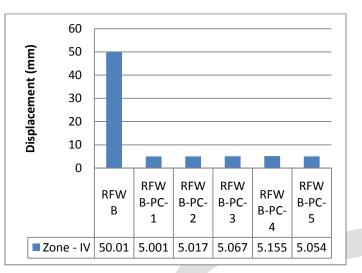
BASE SHEAR:



Comparison of Base shear at Seismic zone-IV

It was observed that base shear capacity of RFWB-PC-1, RFWB-PC-2, RFWB-PC-3, RFWB-PC-4, and RFWB-PC-5 was decreased by 89.9%, 89.9%, 89.8%, 89.5% and 89.7% when compared to RFWB.

DISPLACEMENT:

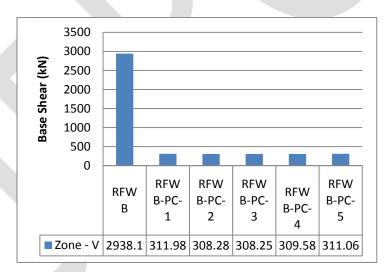


Comparison of displacement at Seismic zone-IV

It was observed that displacement resistance of RFWB-PC-1, RFWB-PC-2, RFWB-PC-3, RFWB-PC-4, and RFWB-PC-5 was decreased by 90%, 90%, 89.8%, 89.69% and 89.89 % when compared to RFWB.

Comparison between base shears and displacements from the capacity curves obtained from the pushover analysis at Seismic zone V:

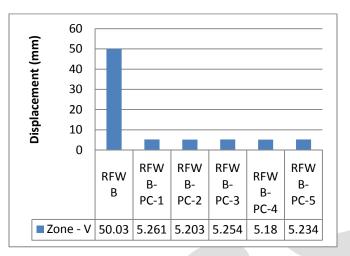
BASE SHEAR:



Comparison of base shear at Seismic zone-V

From the fig. 4.31, it was observed that base shear capacity of RFWB-PC-1, RFWB-PC-2, RFWB-PC-3, RFWB-PC-4, and RFWB-PC-5 was decreased by 89.4%, 89.5%, 89.5%, 89.4% and 89.41% when compared to RFWB.

DISPLACEMENT:



Comparison of displacement at Seismic zone-V

It was observed that displacement resistance of RFWB-PC-1, RFWB-PC-2, RFWB-PC-3, RFWB-PC-4, and RFWB-PC-5 was decreased by 89.48%, 89.48%, 89.49%, 89.64% and 89.53 % when compared to RFWB.

Conclusion:

- 1. The maximum base shear and maximum displacement capacity of the Space frame with considering progressive collapse case is reduced by 92.4% and 90.093% when compared to Regular space frame in Seismic zone II
- 2. The maximum base shear and maximum displacement capacity of the Space frame with considering progressive collapse case is reduced by 92.3% and 89.9% when compared to Regular space frame in Seismic zone III
- 3. The maximum base shear and maximum displacement capacity of the Space frame with considering progressive collapse case is reduced by 92.2% and 89.8% when compared to Regular space frame in Seismic zone IV
- 4. The maximum base shear and maximum displacement capacity of the Space frame with considering progressive collapse case is reduced by 91.9% and 89.27% when compared to Regular space frame in Seismic zone V
- 5. In all the progressive collapse load cases the percentage change in reduction of base shear and displacements is very minute in the same Seismic zone.

REFERENCES:

- 1. A. Vijay and K.Vijayakumar (2013), Performance of Steel Frame by Pushover Analysis for Solid and Hollow Sections", International Journal of Engineering Research and Development, Vol. 8, Issue 7 (September 2013), PP. 05-12
- 2. AshutoshBagchi (2009) "performance of a 20- story steel moment resisting steel frame building", designed for western part of Canada.
- 3. F. Hejazi, S. Jilani, J. Noorzaei1, C. Y. Chieng, M. S. Jaafa A, and A. Abang Ali (2011) "Effect of Soft Story on Structural Response of High Rise Buildings", IOP Conf. Series: Materials Science and Engineering.
- 4. Gaurav Joshi (2013), 'Seismic Performance of Soft Storey Composite Column', International Journal of Scientific & Engineering Research, Vol. 4, Issue 1, January-2013 ISSN 2229-5518.
- 5. Hiten L. Kheni, and Anuj K. Chandiwala (2014), "Seismic Response of RC Building with Soft Stories", International Journal of Engineering Trends and Technology (IJETT), and Vol. 10 Number 12 Apr 2014.
- 224

www.ijergs.org

- 6. IS:1893(Part1)–(2002), "Indian Standard Code of Practice for Criteria for Earthquake resistant Design of Structures", Bureau of Indian Standard, New Delhi.
- 7. Nelson lam N. Raut and Swati D. Ambadkar (2013), "Pushover analysis of multistoried building", Global Journal of Researches in Engineering, Vol. 13 Issue 4 Version 1.0
- 8. P.B.Lamb, and R.S. Londhe (2012), "Seismic Behavior of Soft First Storey", IOSR Journal of Mechanical and Civil Engineering, ISSN: 2278-1684 Vol. 4, Issue 5 (Nov. Dec. 2012)
- 9. Padmakar Maddala (2013), "Pushover analysis of steel frames "Department of Civil Engineering National Institute Of Technology Rourkela, Orissa (Unpublished).
- 10. Rahiman G. Khan and M. R. Vyawahare (2013), Push Over Analysis of Tall Building with Soft Stories at Different Levels", International Journal of Engineering Research, Vol. 3, Issue 4, July, pp.176-185.
- Rakshith Gowda K.R and Bhavani Shankar (2014), Seismic Analysis Comparison of Regular and Vertically Irregular RC Building with Soft Storey at Different Level", International Journal of Emerging Technologies and Engineering, Vol. 1, ISSN 2348-8050.
- 12. SuchitaHirde and Ganga Tepugade (2014), Seismic Performance of Multistorey Building with Soft Storey at Different Level with RC Shear Wall", International Journal of Current Engineering and Technology, Vol.4, No.3